

## eSchool Home Access Center and Family App

2020-2021

All guardians are issued Home Access Center accounts. The very first time a guardian logs on they will need to create two security questions and answers before proceeding with system use. Home Access Center accounts provide access to both the Home Access Center on the web, and to the eSchool Family App.

1. Navigate to <https://www.oneontacsd.org/eSchoolHomeAccessCenter.aspx> or choose **eSchool Home Access Info** on the district “For Parents” web page
2. If you want to use the Family App, you will find appropriate download links here.
3. Under **Related Links**, click **Go to the Home Access Center**.
4. Select “Oneonta Database” and enter your district-issued user name and password. ***Click the Sign In button to proceed.***

### Welcome to Home Access Center

Select a District

Oneonta Database

User Name

Password

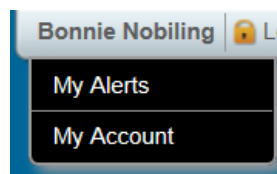
[Forgot My User Name or Password](#)

Sign In

5. Once logged in, you will arrive at your student dashboard.









6. Click your name on the top, right-hand corner of the screen and choose “My Alerts”.  
*Note: The My Alerts notifications are only available for students at MS and HS.*



7. This screen allows you to specify when the system will send you email notifications.

Alert Type	Email	Mobile Push	Alert Details
Attendance	<input type="checkbox"/>	<input type="checkbox"/>	Limit alerts to specific absence codes.
Discipline	<input type="checkbox"/>	<input type="checkbox"/>	Limit alerts to specific types of discipline.
Classwork	<input type="checkbox"/>	<input type="checkbox"/>	If my student receives an assignment average below <input type="text"/> % or above <input type="text"/> %.

8. Click your name on the top right corner again, and select My Account.
9. The My Account page allows you to change your password.
10. Click the Home button at the top of the page.

Button	Function
	Allows you to see your student's schedule and assignments (MS & HS only) in a calendar view. Allows you to click on the Teacher name and send email.
	Allows you to review your child's attendance for any period of the current school year.
	Allows you to see your MS or HS student's classwork, grades (if published) and their full schedule in traditional format.
	This is where you will find your student's interim progress reports (for MS and HS), report cards and their state Test Scores.
	This is where you can find Discipline information for your child.
	This is where you will find information from the Emergency card, such as student address and phone, guardian address and phone, and emergency contact names and phone numbers.

11. Be sure to use the Log Off button next to your name in the top right corner when you are finished.